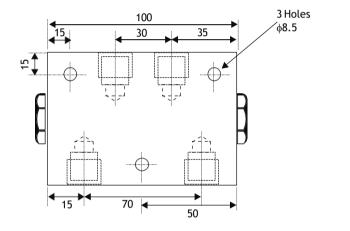
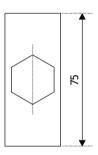
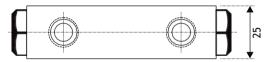


DOUBLE PILOT CHECK VALVE

(MODEL: DPCV - 03T)







- Extruded Aluminium alloy body.
- Internal parts are hardened steel.
- Maximum flow rate is 30 LPM.
- Maximum working pressure tested to 210 Kg/cm².
- Ratio is 4:1.
- Ports are 3/8" NPT or 1/2" BSPT.
- These valves are used to block the cylinder in both directions. Flow is free in one direction and blocked in the reverse direction until pilot pressure is applied.
- Ball and seat mechanism is used in operation.
- The directional valve cylinder ports should be connected to the tank in the center condition.

Plot No22 – B, Attibele Industrial Area, Anekal Taluk, Bangalore - 562 107. India Tel: +91 99160 70034 / 95134 99976 Mob: +91 9731274120 E-mail: info@hydaxindia.com / meetali@hydaxindia.com / Sales@hydaxindia.com / machines@hydaxindia.com Website: www.hydaxindia.com www.hydaxmachines.com